

Technical specification sheet

Universal Posterior UL/LR sensor holder size #1 Product name

TECH2011UI Sheet #

Green, based on UN6037 Colour

Artical code 2011UL

: Holder for Dental Intraoral X-ray sensor size #1 for posterior images, Upper left and Lower Right General purpose

All common size #1 sensors (wired or wireless) Fits for sensor size

: PBT POCAN B1501 Material **Technics** : Injection moulding

Certificates : CE: NL/CA01/2006-02593, FDA pending

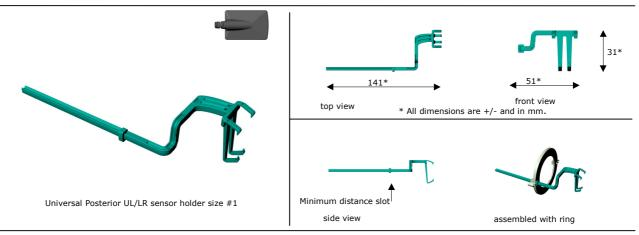
Recycle : yes

Hygiene sleeves, Positioning ring Accesoiries

Supplied as As package only.

> Refill's: standard package as a box of 5 pc's, see product DBU2011. As part of introduction kit: 1 pc per kit see product DBU2061.

Both also under several privat labels.



Application

Positioning of dental X-ray sensor size #1 for posterior images. The sensor is placed in a horizontal position into the holder which is positioned between upper and lower jaw which enables a posterior image of the required area. Limited to the Upper Left and the

Positions to use

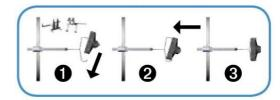
All positions for posterior images of the Upper Left and Lower Right jaw. Rotate the holder to change holder position in ring to select right or left side position in the mouth.

Instructions for placing sensor into holder

- 1 Hold the holder between thumb and finger by the bite area, place the sensor into the lower clamps.
- 2 press lightly downwards and to the bite area
- 3 untill the click.








Note's of use

The sensor must be placed into a sensor sleeve before placing into the holder. The sensor and holder must be placed into the positioning ring to optimize centering of the sensor to the cone. The sensor cable (if present) can be fixed to the holder by the cable clip on the positioning ring. Bring the cable out on the other side of the mouth to prevent demage by biting. Centralize the cone to the sensor by checking position to the ring and the holderrod. Do not click or clamp the cone to the ring.



General hygiens notes

Use a hygiene sleeve before placing into the holder on every patient. The BiteWing sensor holder size #1 must be sterilized before first use and before use on every patient. Use the Autoclave or thermodesinfector by 134° C / 273° F

General terms

DenBite® X-ray sensor holders are manufactured by DuPhaMed B.V. Patent pending. © 2005 DuPhamed B.V. - Alphen aan den Rijn, The Netherlands. All rights reserved, Other Brands and products are Trademarks of their respective holders All technical specification's are subject to be changed without prior notification.